# **ETS Hardware Reference Manual**



## 32CHANNEL DIGITAL NPN TYPE OUTPUT MODULE

ETS-DO32N-E (v1.00)

OCT 2017 ©2017 COMIZOA, All rights reserved

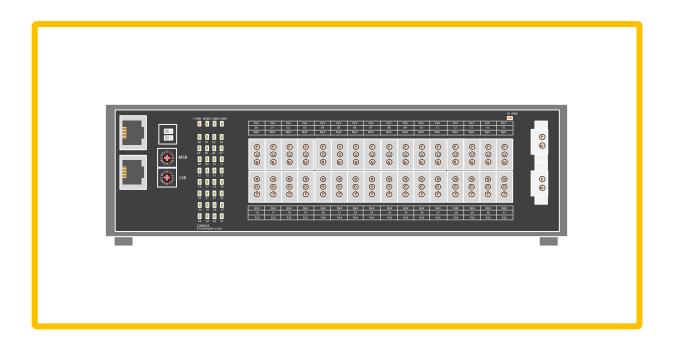


## **Table Of Contents**

1	개요 ·····	1
2	Specification ·····	2
3	Block diagram ·····	3
4	Circuit diagram ·····	3
5	Interface Connect ·····	4
6	Function Setting ·····	4
7	Device ID Setting ·····	4
8	Connector ·····	5
9	Status LED ·····	6



개요



ETS - DO32N - E (Digital NPN Output 32ch)

ETS-DO32N-E는 커미조아의 EtherCAT 기반 제어기의 32채널 Digital 출력 모듈입니다.

각 채널의 내부 제어신호와 외부 입출력 신호는 포토커플러를 사용하여 절연됩니다.

본 매뉴얼은 ETS-DO32N-E의 하드웨어 구성과 기능에 대해 설명하는 하드웨어 매뉴얼 입니다.

- **■** EtherCAT Slave Module
- CiA Standard 401 and ETG.5001 Modular Device Profile
- Supports Terminal Device ID
- Digital I/O Power Over Current Protection
- Digital Output 32(NPN)
- Independent System Power



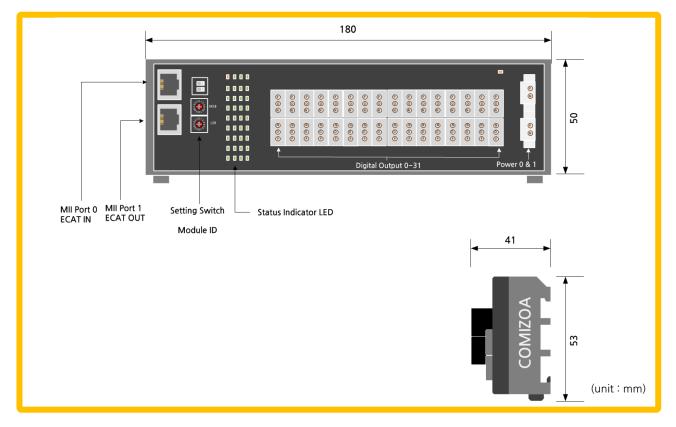
## Specification

Contents	Details
Dimension	180 * 53 * 41 (mm)
Operating Temperature	0°C ~ 50°C
Storage Temperature	-20°C ~ 80°C
Humidity	5% ~ 90%, non-condensing
Power consumption	System Power : 47mA @ DC 24V ± 5% I/O Power : Max. 45mA @ DC 24V ± 5%

## **Environmental Specification**

ITEM	Details
Number of Outputs	32 Output
Output type	MOSFET with common ground (NPN)
Isolation	Photo-coupler ( Viso = 3,000Vrms )
OFF State Current	Max. 100uA / Point
ON State Max Sink Current	Max. 500mA / Point
Rds (On state resistance)	Max. 1.4Ω (±5%)
Over-Temperature Shutdown	160°C
Over-Current Shutdown	Min. 0.7A ~ Max. 2A
Wiring Contact	I/O: 3-Pin E-CON / Power: USL-3FBS-2P
State Hold Mode On/Off Function	Selectable for using the function by a switch

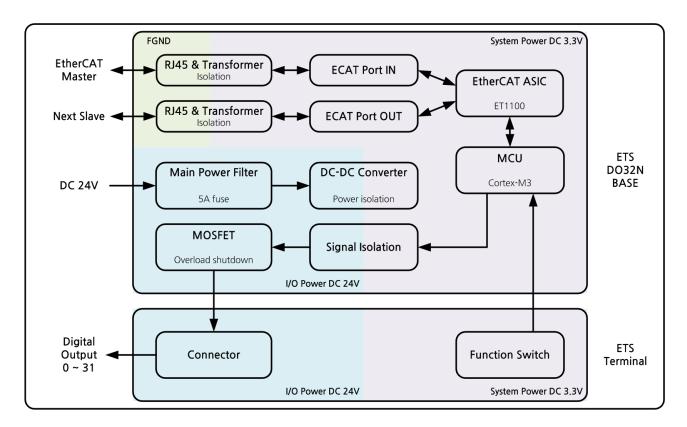
## **Digital Output Specification**



Dimension

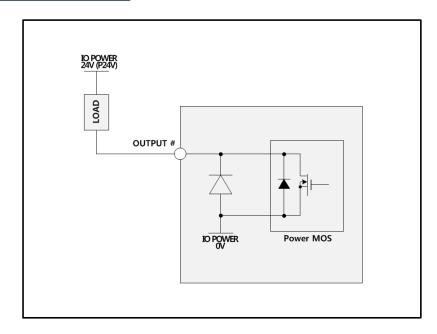


## Block Diagram



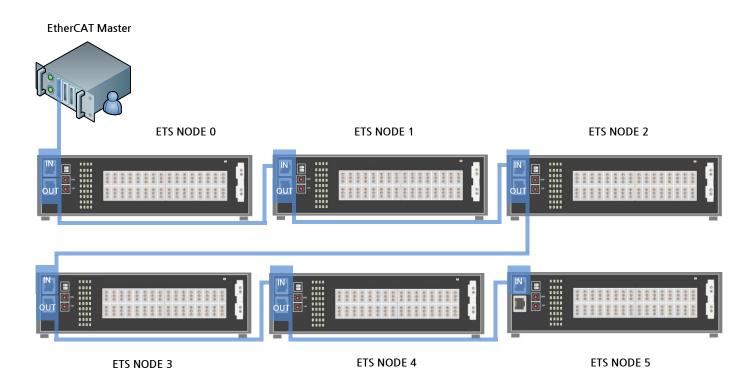
ETS-DO32N-E Block Diagram

## Circuit Diagram (Digital Output)





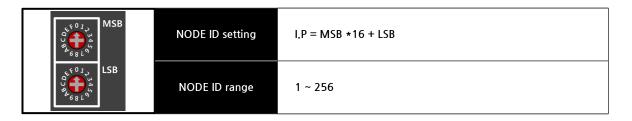
### **Interface Connect**



### **Function Setting**



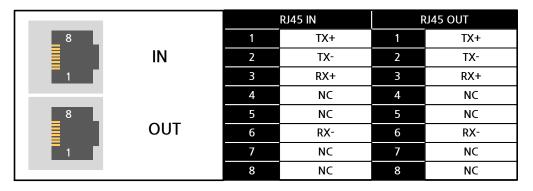
## Device ID Setting



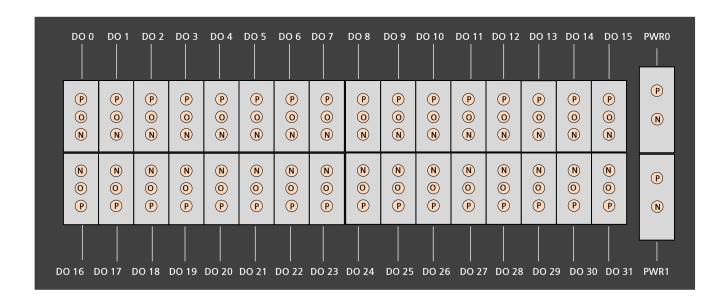


#### Connector

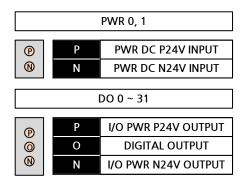
#### ■ RJ45 Connector



#### ■ Contact Number

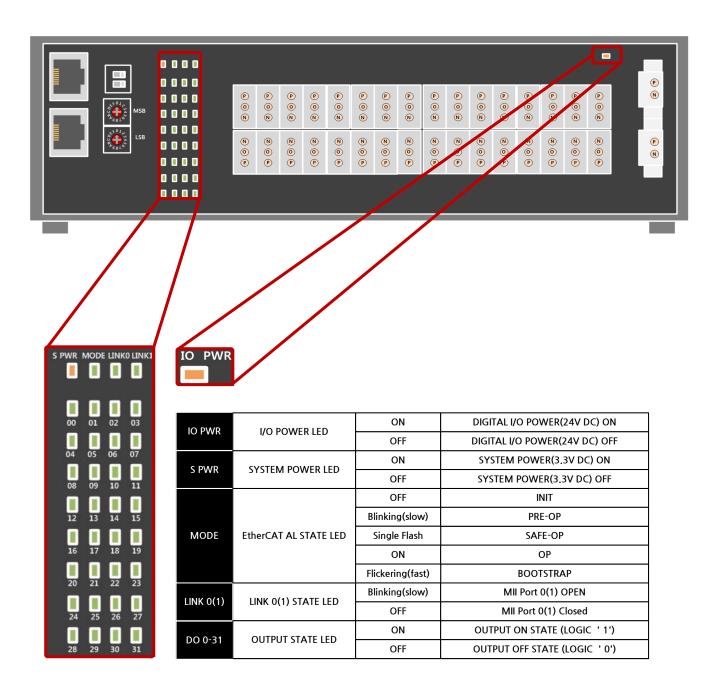


#### **■ PIN MAP**





### **Status LED**



## Hardware Reference Manual Update List

No.	Version	Date	Changes in
1	1.00	2016.03.02	First Edition
2	1.01	2017.10.24	RJ-45 Connector Update

#### TEST & MEASUREMENT & AUTOMATION / COMIZOA

# **ETS Reference Manual**

Copyright holder: COMIZOA CO.,LTD Copyright (c) by COMIZOA CO.,LTD. All right reserved. 2017. 10. 24.



COMIZOA *CO.,LTD* http://www.comizoa.com Tel) +82 - 42 - 936 - 6500 Fax) +82 - 42 - 936 - 6507

All the details including figures and programs included in this manual is protected by Korean Copyright. Any parts of this manual can be copied or distributed without COMIZOA's permission.