ETS Hardware Reference Manual



32CHANNEL DIGITAL NPN TYPE OUTPUT MODULE

ETS-DO32N-M (v1.00)

OCT 2017 ©2017 COMIZOA, All rights reserved

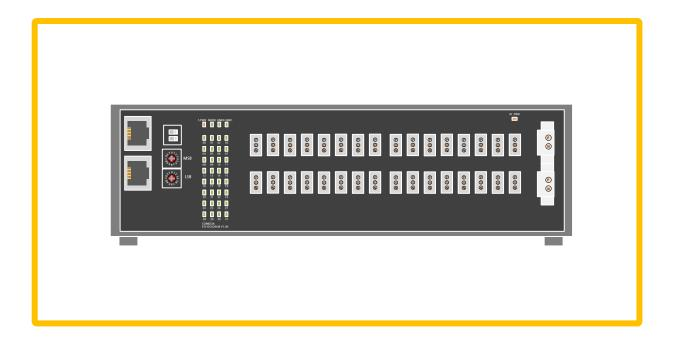


Table Of Contents

1	개요 ······	1
2	Specification ·····	2
3	Block diagram ·····	3
4	Circuit diagram ·····	3
5	Interface Connect ·····	4
6	Function Setting ·····	4
7	Device ID Setting ·····	4
8	Connector ·····	5
9	Status LED ·····	6



개요



ETS - DO32N - M (Digital NPN Output 32ch)

ETS-DO32N-M는 커미조아의 EtherCAT 기반 제어기의 32채널 Digital 출력 모듈입니다.

각 채널의 내부 제어신호와 외부 입출력 신호는 포토커플러를 사용하여 절연됩니다.

본 매뉴얼은 ETS-DO32N-M의 하드웨어 구성과 기능에 대해 설명하는 하드웨어 매뉴얼 입니다.

- **■** EtherCAT Slave Module
- CiA Standard 401 and ETG.5001 Modular Device Profile
- Supports Terminal Device ID
- Digital I/O Power Over Current Protection
- Digital Output 32(NPN)
- Independent System Power



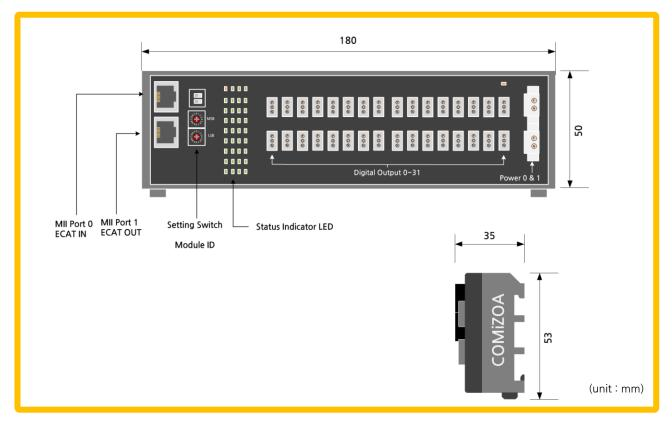
Specification

Contents	Details
Dimension	180 * 53 * 35 (mm)
Operating Temperature	0°C ~ 50°C
Storage Temperature	-20°C ~ 80°C
Humidity	5% ~ 90%, non-condensing
Power consumption	System Power : 47mA @ DC 24V ± 5% I/O Power : Max. 45mA @ DC 24V ± 5%

Environmental Specification

ITEM	Details
Number of Outputs	32 Output
Output type	MOSFET with common ground (NPN)
Isolation	Photo-coupler (Viso = 3,000Vrms)
OFF State Current	Max. 100uA / Point
ON State Max Sink Current	Max. 500mA / Point
Rds (On state resistance)	Max. 1.4Ω (±5%)
Over-Temperature Shutdown	160°C
Over-Current Shutdown	Min. 0.7A ~ Max. 2A
Wiring Contact	I/O: 5264-03(3-Pin Molex) / Power: USL-3FBS-2P
State Hold Mode On/Off Function	Selectable for using the function by a switch

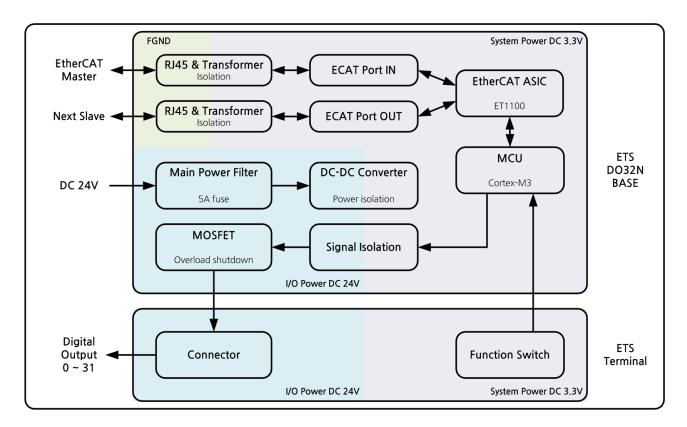
Digital Output Specification



Dimension

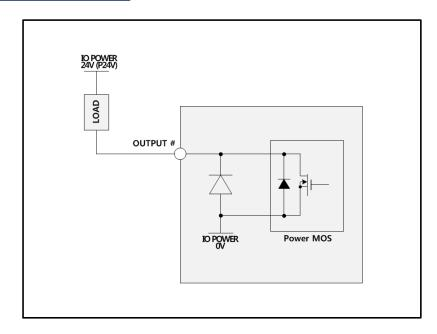


Block Diagram



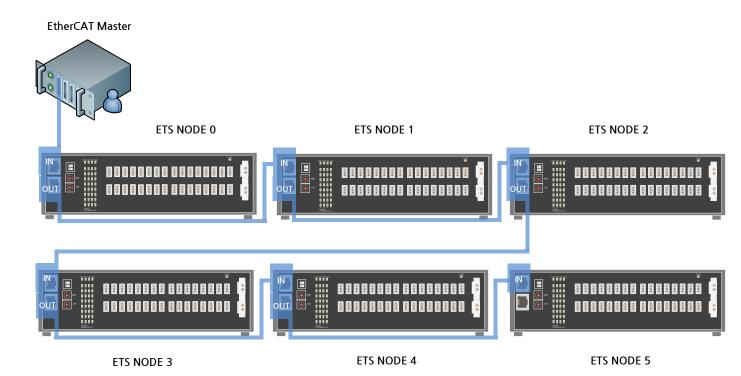
ETS-DO32N-M Block Diagram

Circuit Diagram (Digital Output)





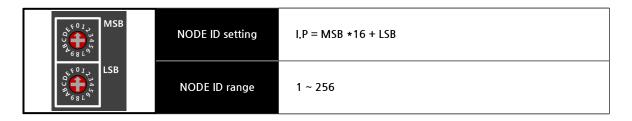
Interface Connect



Function Setting



Device ID Setting



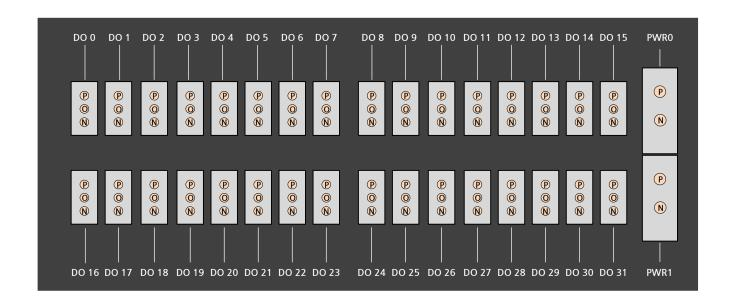


Connector

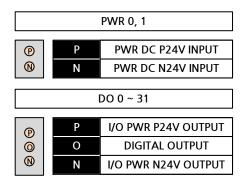
■ RJ45 Connector

			RJ45 IN		RJ45 OUT	
_ 8		1	TX+	1	TX+	
	IN	2	TX-	2	TX-	
		3	RX+	3	RX+	
	OUT	4	NC	4	NC	
_ 8		5	NC	5	NC	
		6	RX-	6	RX-	
1		7	NC	7	NC	
		8	NC	8	NC	

■ Contact Number

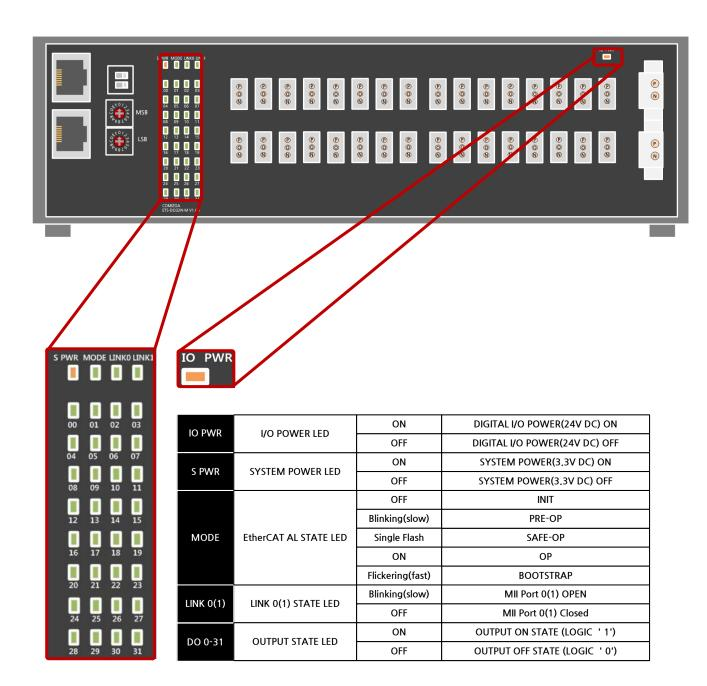


■ PIN MAP





Status LED





Hardware Reference Manual Update List

No.	Version	Date	Changes in
1	1.00	2016.04.01	First Edition
2	1.01	2017.10.24	RJ-45 Connector Update

TEST & MEASUREMENT & AUTOMATION / COMIZOA

ETS Reference Manual

Copyright holder: COMIZOA CO.,LTD Copyright (c) by COMIZOA CO.,LTD. All right reserved. 2017. 10. 24.



COMIZOA *CO.,LTD* http://www.comizoa.com Tel) +82 - 42 - 936 - 6500 Fax) +82 - 42 - 936 - 6507

All the details including figures and programs included in this manual is protected by Korean Copyright. Any parts of this manual can be copied or distributed without COMIZOA's permission.