EVS Hardware Reference Manual



32CHANNEL DIGITAL NPN TYPE OUTPUT MODULE

EVS-DO32N

MARCH 2016 ©2016 COMIZOA, All rights reserved

Hardware Manual Revision: 1.0.2 Revision Data 2016, 03, 01



Table Of Contents

1	개요 ·····	1
2	제품사양	2
3	Block diagram ·····	3
4	Connector ·····	4
5	Status LED	5
6	Digital Output Circuit·····	5

개요



EVS Series

EVS - DO32N (Digital NPN Output 32ch)

EVS-DO32N은 커미조아의 EtherCAT 기반 제어기의 32채널 Digital 출력 모듈입니다.

각 채널의 내부 제어신호와 외부 입출력 신호는 포토커플러를 사용하여 절연됩니다.

본 매뉴얼은 EVS-DO32N의 하드웨어 구성과 기능에 대해 설명하는 하드웨어 매뉴얼 입니다.



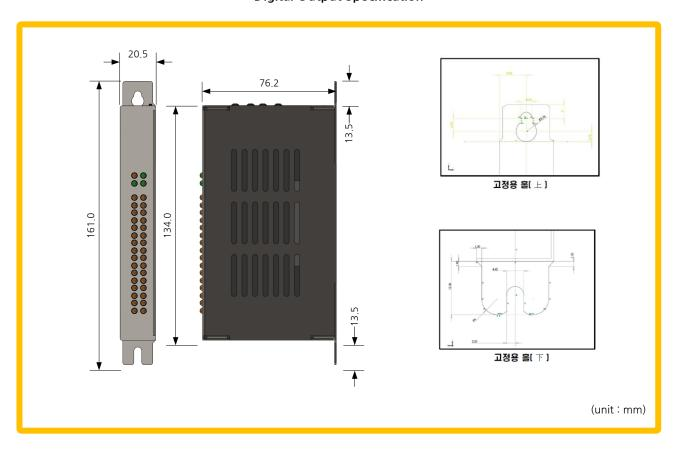
제품사양

Contents	Details
Dimension	20.5 x 76.2 x 161.0 (mm)
Operating Temperature	0°C ~ 50°C
Storage Temperature	-20°C ~ 80°C
Humidity	5% ~ 90%, non-condensing
Power consumption	Power supply input +24V DC ± 5%, 300mA max
EtherCAT	2 Port (RJ-45 Connector)
EtherCAT	100 Mbps, Full-Duplex (Enable Auto-negotiation)

Environmental Specification

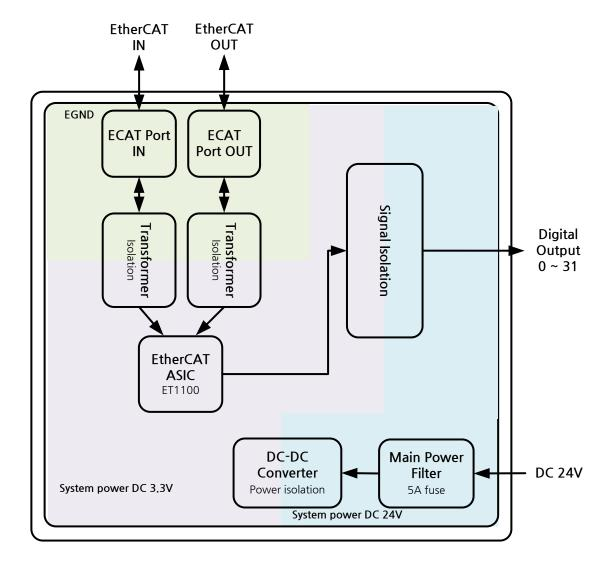
ITEM	EVS-DO32N
Number of Inputs	32 output (1 Wire)
Output type	MOSFET with Common Ground (NPN)
Isolation	Photo-coupler(Viso=3,000Vrms)
OFF State Current	Max. 100uA / Point
On State Max Sink Current	Max. 500mA / Point
Rds(On state resistance)	Max. 1.4Ω (±5%)
Over-Temperature Shutdown	160°C
Over-Current Shutdown	0.7A (Min.) ~ 2A (Max.)

Digital Output Specification





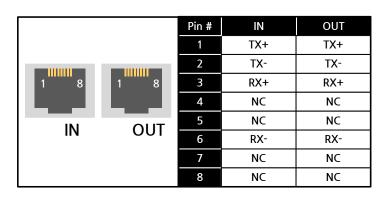
Block diagram





Connector





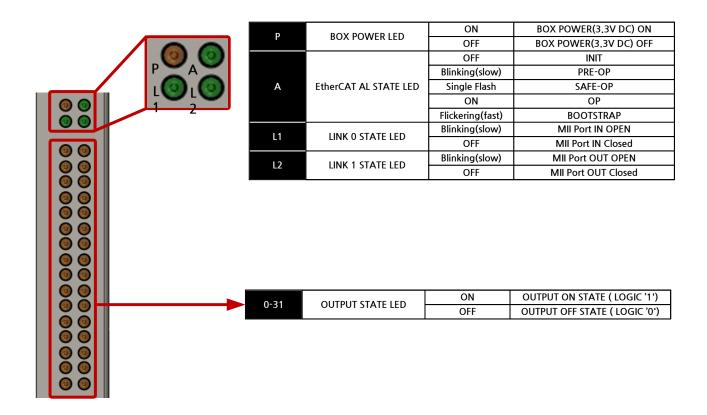
ETHERCAT CONNECTOR (CAT.5E ↑)

	Pin #		Pin #		Pin #		Pin #	
1 2 4 9 9 9 9	1	VCC(+24V)	21	OUTPUT #00	40	OUTPUT #19	60	GROUND
•••	2	VCC(+24V)	22	OUTPUT #01	41	OUTPUT #20	61	GROUND
• • • •	3	VCC(+24V)	23	OUTPUT #02	42	OUTPUT #21	62	GROUND
	4	VCC(+24V)	24	OUTPUT #03	43	OUTPUT #22	63	GROUND
	5	VCC(+24V)	25	OUTPUT #04	44	OUTPUT #23	64	GROUND
	6	VCC(+24V)	26	OUTPUT #05	45	OUTPUT #24	65	GROUND
	7	VCC(+24V)	27	OUTPUT #06	46	OUTPUT #25	66	GROUND
• • • •	8	VCC(+24V)	28	OUTPUT #07	47	OUTPUT #26	67	GROUND
	9	VCC(+24V)	29	OUTPUT #08	48	OUTPUT #27	68	GROUND
	10	VCC(+24V)	30	OUTPUT #09	49	OUTPUT #28	69	GROUND
	11	VCC(+24V)	31	OUTPUT #10	50	OUTPUT #29	70	GROUND
	12	VCC(+24V)	32	OUTPUT #11	51	OUTPUT #30	71	GROUND
	13	VCC(+24V)	33	OUTPUT #12	52	OUTPUT #31	72	GROUND
	14	VCC(+24V)	34	OUTPUT #13	53	-	73	GROUND
• • •	15	VCC(+24V)	35	OUTPUT #14	54	-	74	GROUND
•:•:	16	VCC(+24V)	36	OUTPUT #15	55	-	75	GROUND
	17	VCC(+24V)	37	OUTPUT #16	56	-	76	GROUND
	18	VCC(+24V)	38	OUTPUT #17	57	-	77	GROUND
20 39 29 29 29 29 29 29 29 29 29 29 29 29 29	19	VCC(+24V)	39	OUTPUT #18	58	-	78	GROUND
	20	VCC(+24V)			59	-		

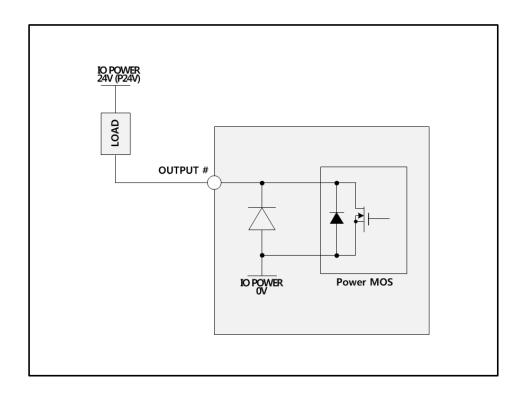
I/O CONNECTOR (D-SUB 78PIN)

DO32N

Status LED



DIGITAL OUTPUT CIRCUIT



Hardware Reference Manual Update List

No.	Version	Date	Changes in
1	1.00	2015.07.29	First Edition
2	1.01	2015.08.11	Digital Output Circuit 오기 수정
3	1.02	2016.03.01	폰트 수정 (나눔 고딕, 굴림)

TEST & MEASUREMENT & AUTOMATION / COMIZOA

EVS Reference Manual

Copyright holder: COMIZOA CO.,LTD. Copyright (c) by COMIZOA CO.,LTD. All right reserved. 2016. 03. 01.



COMIZOA *CO.,LTD* http://www.comizoa.com Tel) +82 - 42 - 936 - 6500 Fax) +82 - 42 - 936 - 6507

All the details including figures and programs included in this manual is protected by Korean Copyright. Any parts of this manual can be copied or distributed without COMIZOA's permission.