

Setup Guide - StandAlone 1

Device Install 1

Setup 2

Connect Check 2

Config 2

Test 3

Firmware Update 3

Setup Guide - StandAlone


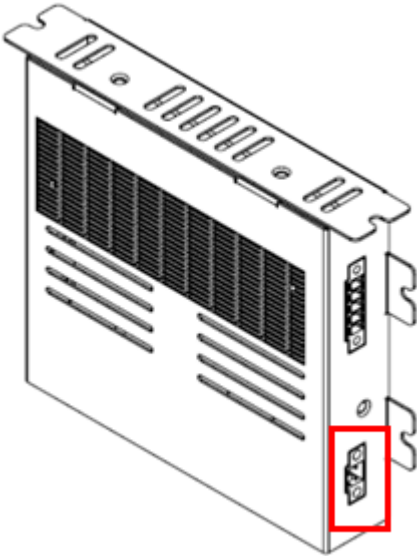
× Stand Alone

EtherCAT Setup

Quick Guide

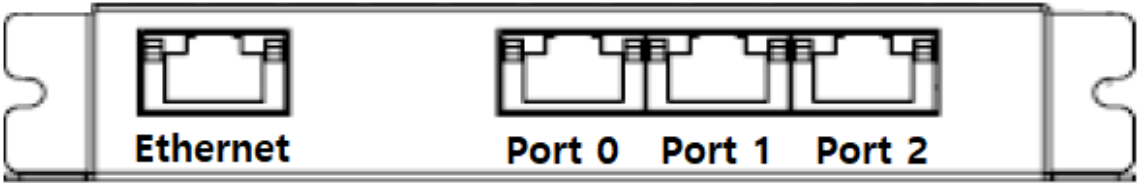
Device Install

- DC 24V 가



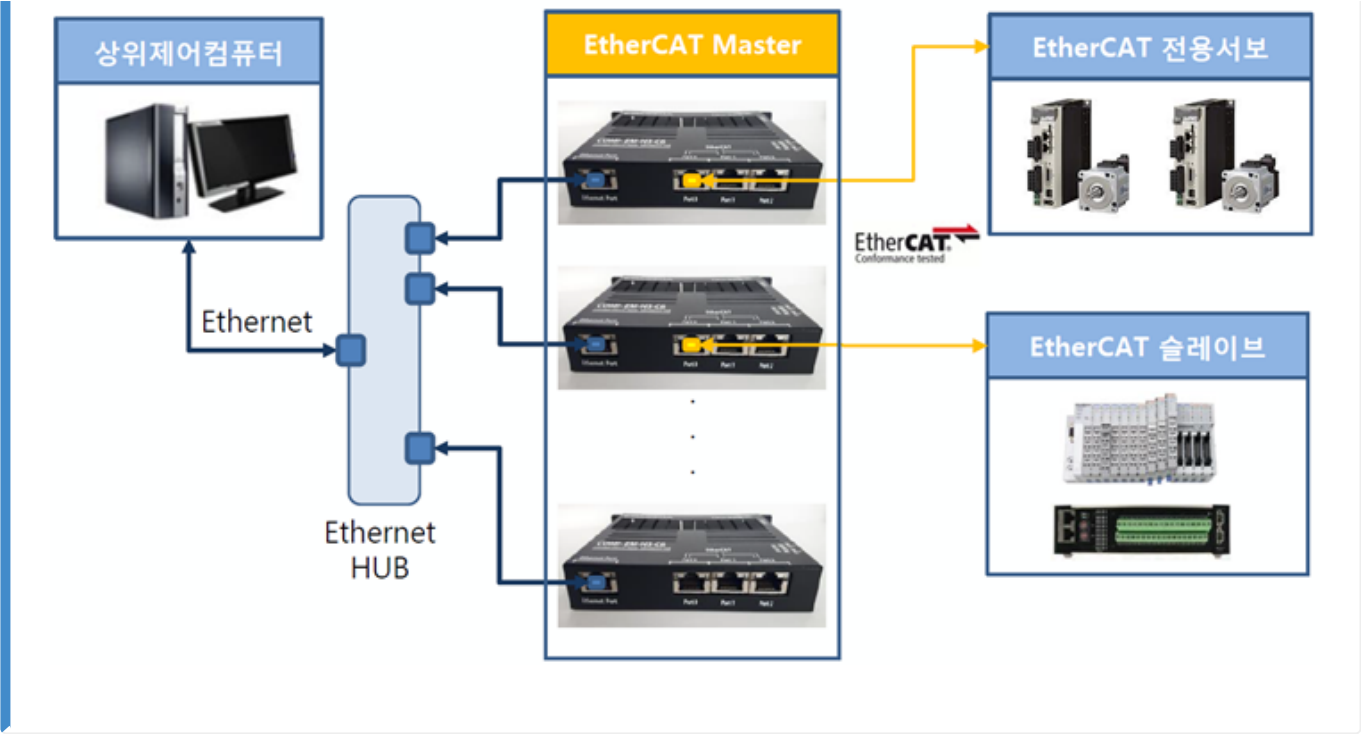
P	PWR DC P24V
N	PWR DC N24V

- PC, Slave



Ethernet Port 0 Port 1 Port 2

- 'Ethernet Port' PC
- EtherCAT Port ('Port 0' ~ 'Port 2') Slave



- LED가 25

Setup

- Setup (Download) Setup
- Setup가
 - DLL
- ComiIDE
- Daemon
- ComiIDE Device Load
- ComiIDE SW Version

Connect Check

- Cat.5e STP¹⁾
-

Config

- Configuration
- Slave AI-State가 OP가

Test

- **ComiIDE**
- Motion Test **Motion Test**

Firmware Update

- Firmware 가 , ComiIDE **Firmware Update**
× , **DeviceID**

1)

Shielded Twisted-Pair CAT 5e

From:
<http://comizoa.co.kr/info/> - -

Permanent link:
http://comizoa.co.kr/info/platform:ethercat:1_setup:10_setup_ip

Last update: **2020/12/12 02:22**