TEST & MEASUREMENT & AUTOMATION / COMIZOA

ETS Hardware Reference Manual



8CHANNEL DIGITAL INPUT/OUTPUT MODULE ETS-D08MP

FEB 2016 ©2016 COMIZOA, All rights reserved

> Hardware Manual Revision : 1.0.1 Revision Data 2016. 02. 26

COMputer Innovation is Zoomed by Our Affection

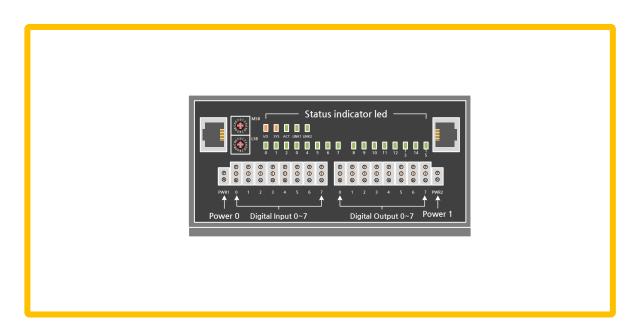


Table Of Contents

1	개요	1
2	제품사양	2
3	Wiring ·····	4
4	Indicators	5
5	Interface Connect ·····	6
6	Device ID Setting ·····	6



개요



ETS - D08MP / Digital Input / Output (NPN)

ETS-D08MP는 EtherCAT 기반 제어기인 ETS Series의 8채널 Digital 입력/ 8채널 Digital 출력 모듈입니다. 각 채널의 내부 제어신호와 외부 입출력 신호는 포토커플러를 사용하여 절연됩니다. 본 매뉴얼은 ETS-D08MP의 하드웨어 구성과 기능에 대해 설명하는 하드웨어 매뉴얼 입니다.



제품사양

Power Specification

ITEM	Details
Power Dissipation(System)	Max. 40mA @ 24.0V DC
Power Dissipation(I/O)	Max. 30mA @ 24.0V DC
Rated Input Voltage	24V DC (-15%/+20%, ripple ratio within 5%) EN 61131-2

Comm. Specification

ITEM	Details
Transmission speed for EtherCAT	100 Mbit/s with Full Duplex
MDI/MDI-X	MDI/MDI-X auto-crossover.
ESD Protection	Contact Discharge (Typ.) 4kV
ESD Protection	Air Discharge (Typ.) 8kV

Digital Specification

Contents	Details
Number of Inputs	Isolated 8 Input
Input type	Current source type (PNP)
Input Range	DC 0 ~ 24V
Input Current	Min. 3.6mA / channel
Input Impedance	5.1 KOhm
	Low (Min. 0V ~ Max. 5V)
Input Level Tolerant	High (Min. 18V ~ Max. 24V)
Isolation	1 KV Channel to Channel

Digital Input Specification

Contents	Details
Number of Outputs	Isolated 8 Output
Output type	MOSFET with common ground (PNP)
Output Voltage	Min. 5V ~ Max. 35V
Sink Current	Max. 500mA / channel
Rds(On state resistance)	Max. 500mOhm
Throughput	10Khz (0.1ms)
Overload Shutdown	1.1A Min ~ 2A Max

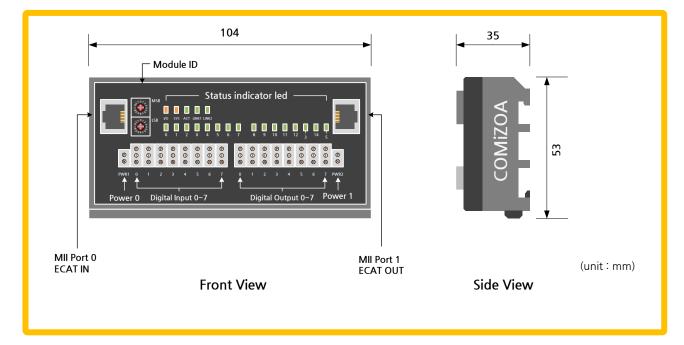
Digital Output Specification

Environmental Specification

ΙΤΕΜ	Details
Dimension	104 * 53 * 35 (mm)
Install	Industrial DIN rail
Operating Temperature Range	0°C ~ 50°C
Storage Temperature Range	-20°C ~ 80°C
Operating Humidity Range	5% ~ 90%RH, non-condensing
Storage Humidity Range	5% ~ 90%RH, non-condensing



제품사양



Dimension



Wiring

RJ45 Connector

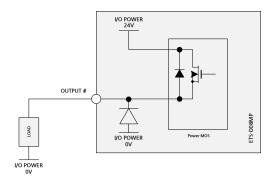
			RJ45 IN	R	J45 OUT
		1	TX+	1	TX+
IN	OUT	2	TX-	2	TX-
1	8	3	RX+	3	RX+
		4	NC	4	NC
		5	NC	5	NC
8	1	6	RX-	6	RX-
		7	NC	7	NC
		8	NC	8	NC

Contact Number

(P) (R)	(P) (1) (N)	(P) (1) (2)	(P) () (2)	(P) () (Z)	(P) (-) (2)	(P) () (Z)	(P) (-) (Z)	(P) () (N)	(P) () (R)	(P) (1) (R)	(P) () (R)	(P) (1) (N)	(P) (1) (N)	(P) (1) (R)	(P) () (R)	(P) (-) (Z)	(P) (N)
Î	Î	$\widehat{}$	Î	Î	Î	Î	Î	Î	Î	Î	Î	Î	Î	Î	Î	Î	Î
PWR 0	DI 0	DI 1	DI 2	DI 3	DI 4	DI 5	DI 6	DI 7	DO 0	DO 1	DO 2	DO 3	DO 4	DO 5	DO 6	DO 7	PWR 1

* All numberings are zero based

Circuit Diagram



PIN MAP

PWR 0, 1							
Р	PWR 24V						
Ν	PWR OV						
DIO 0 ~ 7							
Р	I/O PWR 24V						
I/O	Digital In/Out						
N	I/O PWR OV						
	P N Dic						

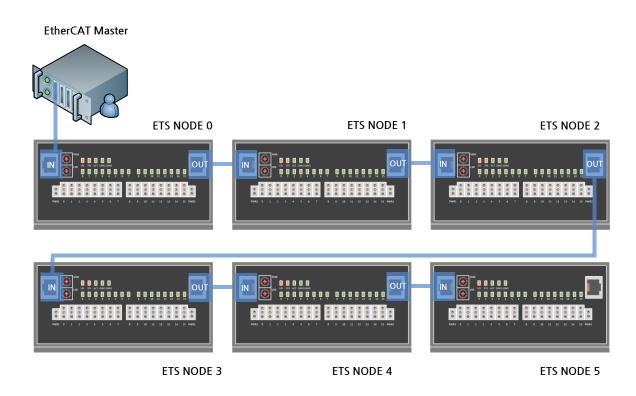


Indicators

	ACT LINK1 LINK2 2 0 4 5	0 1 1 6 7 8	9 10 11 12 13 14 15			
I/O	I/O POWER LED	ON	DIGITAL I/O POWER(24V DC) ON			
	if of tottle LED	OFF	DIGITAL I/O POWER(24V DC) OFF			
SYS	SYSTEM POWER LED	ON	SYSTEM POWER(3.3V DC) ON			
313	STSTEW FOWLK LED	OFF	SYSTEM POWER(3.3V DC) OFF			
	OFF		INIT			
		Blinking(slow)	PRE-OP			
ACT	EtherCAT AL STATE LED	Single Flash	SAFE-OP			
		ON	OP			
		Flickering(fast)	BOOTSTRAP			
			Blinking(slow)		MII Port 0(1) OPEN	
LINK 0(1)	LINK 0(1) STATE LED	OFF	MII Port 0(1) Closed			
DI 0-7		ON	OUTPUT ON STATE (LOGIC ' 1')			
DO 0-7	OUTPUT STATE LED	OFF	OUTPUT ON STATE (LOGIC ' 0')			



Interface Connect



Device ID Setting

^{x⁵⁰ z, y ^Q ^y ^y ^z}	NODE ID setting	I.P = MSB *16 + LSB
LSB C C C C C C C C C C C C C C C C C C C	NODE ID range	1 ~ 256



Hardware Reference Manual Update List

No.	Version	Date	Changes in
1			First Edition
2	1.01	2016.02.26	글꼴변경 (나눔고딕, 굴림)

ETS Reference Manual

Copyright holder : COMIZOA *CO.,LTD Copyright (c) by COMIZOA CO.,LTD. All right reserved.* 2016. 02. 26.



COMIZOA *CO.,LTD* http://www.comizoa.com Tel) +82 - 42 - 936 - 6500 Fax) +82 - 42 - 936 - 6507

All the details including figures and programs included in this manual is protected by Korean Copyright. Any parts of this manual can be copied or distributed without COMIZOA's permission.

COMputer Innovation is Zoomed by Our Affection