## **ETS Hardware Reference Manual**



## **16CHANNEL DIGITAL INPUT MODULE**

ETS-DI16N

FEB 2016 ©2016 COMIZOA, All rights reserved

Hardware Manual Revision: 1.0.1 Revision Data 2016, 02, 29




## **Table Of Contents**

1	개요 ·····	1
2	제품사양	2
3	Wiring ·····	4
4	Indicators ·····	5
5	Interface Connect ·····	6
6	Device ID Setting ·····	6



개요



ETS Series - ETS-DI16N (Digital NPN Input 16ch)

ETS-DI16N는 EtherCAT 기반 제어기인 ETS Series의 16채널 Digital 입력 모듈입니다.

각 채널의 내부 제어신호와 외부 입출력 신호는 포토커플러를 사용하여 절연됩니다.

본 매뉴얼은 ETS-DI16N의 하드웨어 구성과 기능에 대해 설명하는 하드웨어 매뉴얼 입니다.



### 제품사양

#### **■** Power Specification

ITEM	ETS-DI16N
Power Dissipation ( System )	Max 40mA @ 24.0V DC
Power Dissipation ( I/O )	Max 30mA @ 24,0V DC
Rated input Voltage	24V DC ( - 15% / + 20%, ripple ratio within 5% ) EN 61131-2

**ETS Series** 

#### ■ Comm. Specification

ITEM	ETS-DI16N
Transmission speed for EtherCAT	10/100 Mbit/s with Full Duplex
MDI/MDI-X	MDI/MDI-X auto-crossover.
ESD Protection	Contact Discharge (Typ.) 4kV
ESD Protection	Air Discharge (Typ.) 8kV

#### Digital Specification

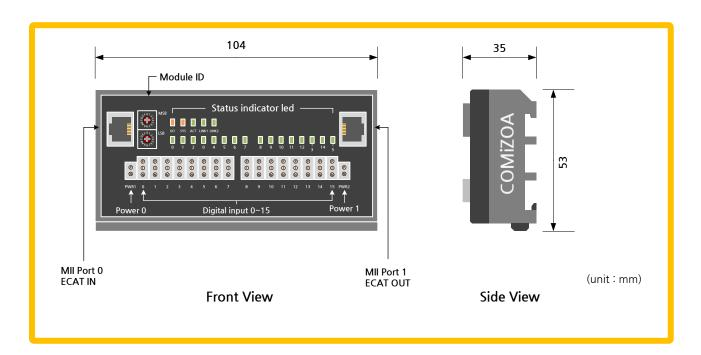
ITEM	ETS-DI16N
Number of Inputs	16 input
Input type	Current Sink Type ( NPN )
Isolation	Photo-coupler ( Viso = 3,000Vrms )
On State Voltage (logic ' 1')	Min. 11V DC ~Max 28.8 V DC EN 61131-2, type 1/3
On State Voltage (logic '0')	Min. 5V DC EN 61131-2, type 1/3
On state Current	Max. 4.2mA per @ 28.8V DC
Input Impedance	Approx. 5.1KΩ (±5%)
Wiring contact	5264-03(DI 3Pin), 5264-02(PWR 2Pin)

#### ■ Environmental Specification

ITEM	ETS-DI16N
Dimension	104 * 53 * 35 (mm)
Install	Industrial DIN rail
Operating Temperature Range	0°C ~ 50°C
Storage Temperature Range	-20°C ~ 80°C
Operating Humidity Range	5% ~ 90%, non-condensing
Storage Humidity Range	5% ~ 90%, non-condensing



## 제품사양

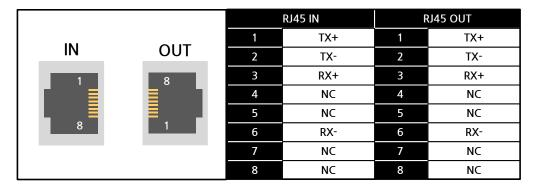


Dimension

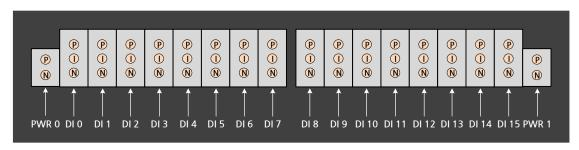


### Wiring

#### ■ RJ45 Connector

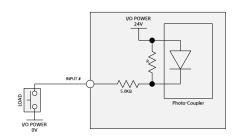


#### **■** Contact Number

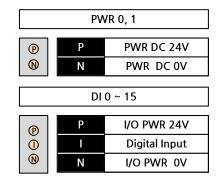


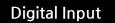
\* All numberings are zero based

#### **■** Circuit Diagram



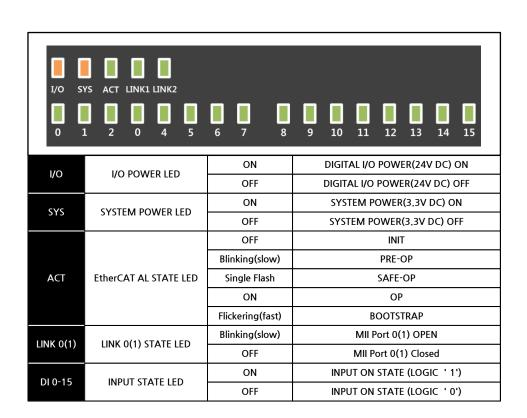
#### **■ PIN MAP**





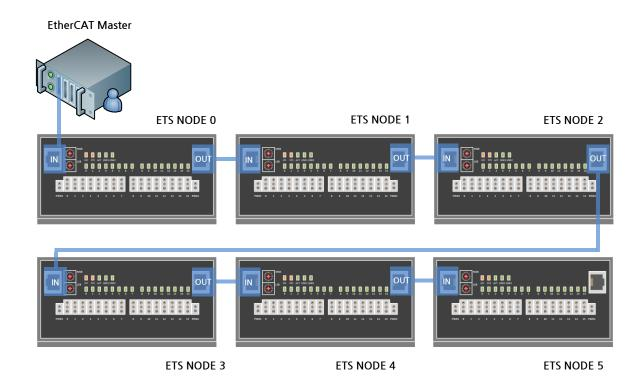
#### **Indicators**

🗞 COMIZOA





### Interface Connect



### **Device ID Setting**





## Hardware Reference Manual Update List

No.	Version	Date	Changes in
1			First Edition
2	1.01	2016.02.29	글꼴변경 (나눔고딕, 굴림)

#### TEST & MEASUREMENT & AUTOMATION / COMIZOA

# ETS Reference Manual

Copyright holder: COMIZOA CO.,LTD Copyright (c) by COMIZOA CO.,LTD. All right reserved. 2016. 02. 29.



COMIZOA *CO.,LTD* http://www.comizoa.com Tel) +82 - 42 - 936 - 6500 Fax) +82 - 42 - 936 - 6507

All the details including figures and programs included in this manual is protected by Korean Copyright. Any parts of this manual can be copied or distributed without COMIZOA's permission.