ETS Hardware Reference Manual



4CHANNEL DIGITAL INPUT/OUTPUT MODULE

ETS-D04MN-E

MAY 2019 ©2019 COMIZOA, All rights reserved

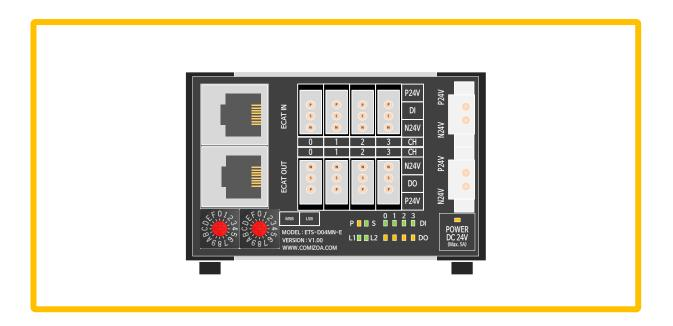


Table Of Contents

1	/II.D.	'
2	Specification ·····	2
3	Block diagram ·····	3
4	Interface Connect ······	4
5	Device ID Setting ·····	4
6	Connector ·····	5
7	Status LED ·····	6
8	Circuit diagram ······	7



개요



ETS - D04MN - E (Digital NPN Input 4ch / Output 4ch)

ETS-D04MN-E는 커미조아의 EtherCAT 기반 제어기의 4채널 Digital 입력 / 4채널 Digital 출력 모듈입니다. 각 채널의 내부 제어 신호와 외부 입출력 신호는 포토커플러를 사용하여 절연됩니다. 본 매뉴얼은 ETS-D04MN-E의 하드웨어 구성과 기능에 대해 설명하는 하드웨어 매뉴얼 입니다.

- **■** EtherCAT Slave Module
- CiA Standard 401 and ETG.5001 Modular Device Profile
- Supports Terminal Device ID
- Digital I/O Power Over Current Protection
- Digital Input 4(NPN)
- Digital Output 4(NPN)
- Independent System Power



Specification

■ Power Specification

Contents	Details
Power Dissipation(System)	Max. 40mA @ 24.0V DC
Power Dissipation(I/O)	Max. 30mA @ 24.0V DC
Rated Input Voltage	24V DC (-15%/+20%, ripple ratio within 5%) EN 61131-2

■ Comm. Specification

Contents	Details
Transmission speed for EtherCAT	100 Mbit/s with Full Duplex
MDI/MDI-X	MDI/MDI-X auto-crossover.
ECD Donate etile in	Contact Discharge (Typ.) 4kV
ESD Protection	Air Discharge (Typ.) 8kV

■ Digital Specification

Contents	Details
Number of Inputs	Isolated 4 Input
Input type	Current Sink Type (NPN)
Input Range	DC 0 ~ 24V
Input Current	Min. 3.6mA / channel
Input Impedance	5.1 KOhm
Input Level Tolerant	Low (Min. 0V ~ Max. 5V)
iliput Level Tolerant	High (Min. 18V ~ Max. 24V)
Isolation	1 KV Channel to Channel
Wiring contact	I/O: 3-Pin E-CON / Power: USL-3FBS-2P

Digital Input Specification

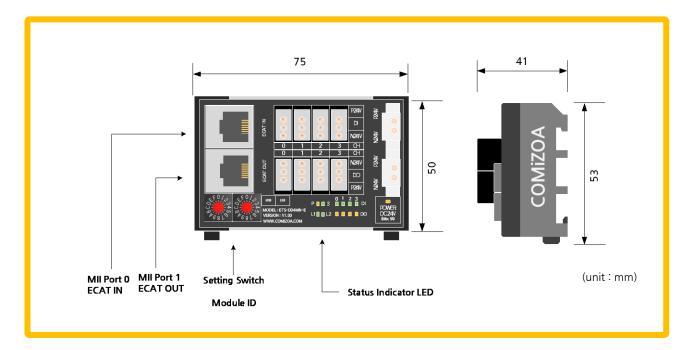
Contents	Details
Number of Outputs	Isolated 4 Output
Output type	MOSFET with common ground (NPN)
Output Voltage	Min. 5V ~ Max. 35V
Sink Current	Max. 500mA / channel
Rds(On state resistance)	Max, 500mOhm
Throughput	10Khz (0.1ms)
Overload Shutdown	1.1A Min ~ 2A Max

Digital Output Specification

■ Environmental Specification

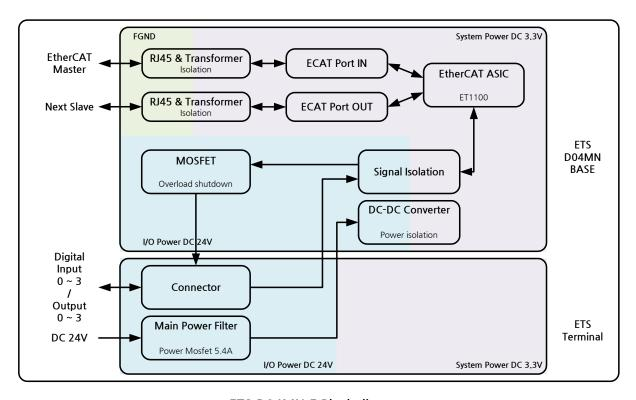
•	
Contents	Details
Dimension	75 * 53 * 41 (mm)
Install	Industrial DIN rail
Operating Temperature Range	0°c ~ 50°c
Storage Temperature Range	-20℃ ~ 80℃
Operating Humidity Range	5% ~ 90%RH, non-condensing
Storage Humidity Range	5% ~ 90%RH, non-condensing

Specification



Dimension

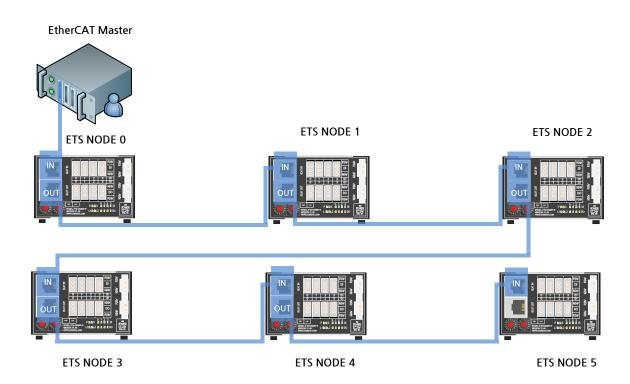
Block diagram



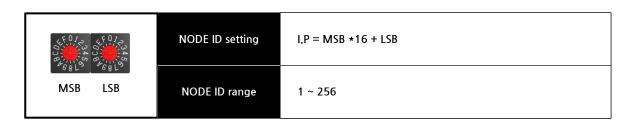
ETS-D04MN-E Block diagram



Interface Connect



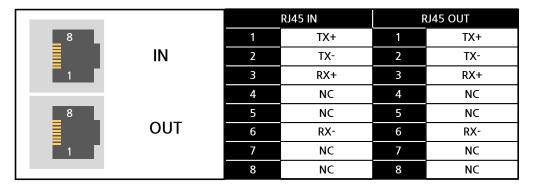
Device ID Setting



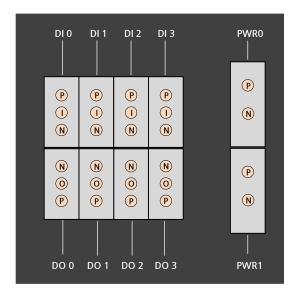


Connector

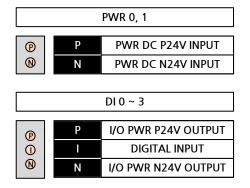
■ RJ45 Connector



■ Contact Number



■ PIN MAP

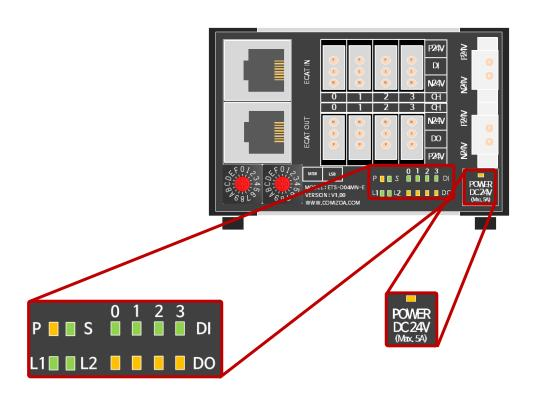


- * PWR1 커넥터는 PWR0 커넥터로 들어온 전원을 다음 제품으로 전달해주는 Bridge 역할의 커넥터입니다. Bridge를 통해 공급할 수 있는 전류의 크기는 8A 입니다. 전원 배선시 유의 바랍니다.
- ** PWR0과 PWR1의 전원 커넥터는 나사가 체결된 상태에서 강제로 케이블을 분리하려고 할 경우, 전원 커넥터 몸체가 분리 또는 파손될 수 있습니다. 반드시 나사 체결을 해제 확인 후 커넥터를 분리해주시기 바랍니다.

DO 0 ~ 3				
© © ©	Р	I/O PWR P24V OUTPUT		
	О	DIGITAL OUTPUT		
	N	I/O PWR N24V OUTPUT		



Status LED

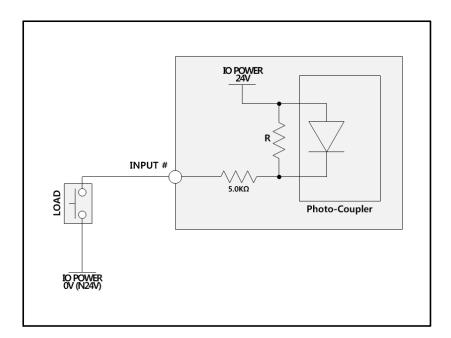


POWER	NO DOMED LED	ON	DIGITAL I/O POWER(24V DC) ON
DC24V	I/O POWER LED	OFF	DIGITAL I/O POWER(24V DC) OFF
Р	SYSTEM POWER LED	ON	SYSTEM POWER(3.3V DC) ON
P		OFF	SYSTEM POWER(3.3V DC) OFF
	EtherCAT AL STATE LED	OFF	INIT
		Blinking(slow)	PRE-OP
S		Single Flash	SAFE-OP
		ON	OP
		Flickering(fast)	BOOTSTRAP
L1(2)	LINK 1(2) STATE LED	Blinking(slow)	MII Port 0(1) OPEN
LI(Z)		OFF	MII Port 0(1) Closed
DI 0-3	INPUT STATE LED	ON	INPUT ON STATE (LOGIC ' 1')
DF0-3		OFF	INPUT OFF STATE (LOGIC '0')
DO 0-3	OUTPUT STATE LED	ON	OUTPUT ON STATE (LOGIC ' 1')
DO 0-3	OUTFUT STATE LED	OFF	OUTPUT OFF STATE (LOGIC ' 0')

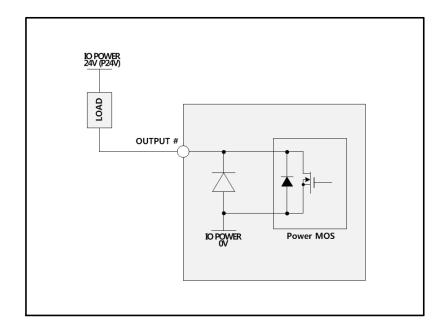
- * 전원을 인가하였으나 모든 LED가 OFF 상태라면 과전류 또는 전원 short 상태이므로 해당 제품에 연결된 IO 관련 배선을 우선 확인 바랍니다.
- ** 이 제품은 과전류 또는 전원 short 상태에서 벗어나 정상 상태 복귀시 바로 재시작되는 점 유의 바랍니다.



Circuit Diagram (Digital Input)



Circuit Diagram (Digital Output)





Hardware Reference Manual Update List

No.	Version	Date	Changes in
1	1.00	2019.05.10	First Edition

TEST & MEASUREMENT & AUTOMATION / COMIZOA

ETS Reference Manual

Copyright holder: COMIZOA CO.,LTD. Copyright (c) by COMIZOA CO.,LTD. All right reserved. 2019. 05. 10.



COMIZOA *CO.,LTD* http://www.comizoa.com Tel) +82 - 42 - 936 - 6500 Fax) +82 - 42 - 936 - 6507

All the details including figures and programs included in this manual is protected by Korean Copyright. Any parts of this manual can be copied or distributed without COMIZOA's permission.